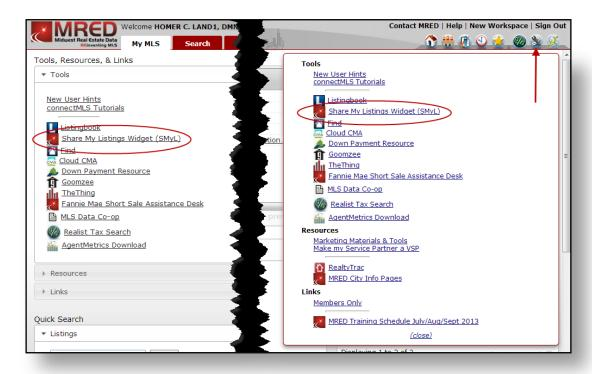


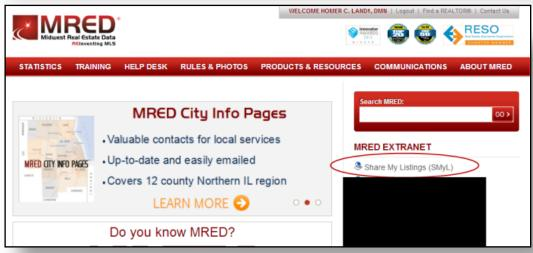


Midwest Real Estate Data brings to you a full-fledged social marketing tool we call the "Share My Listings Widget" (SMyL). SMyL is a powerful tool that will allow you to perform some of the following:

- Share your listings on eight popular social networking sites including Facebook, Twitter, Google+, Craigslist, LinkedIn, and Pinterest!
- A Flash embedded or HTML based iFrame link that will always show your active inventory on your blog or company website.
- Use the SMyL Facebook app to always show your active listings on your Facebook business page.
- Grab a custom **QR code** for each active listing.
- Use the social research tool "TweetPhishing" to view live tweets as they happen, near your listings.
- Quick, one-click courtesy buttons to view your listings representations on popular consumer sites.
- Gather real time web stat analytics to show how successful your marketing is.
- View your **SMyL Power Ranking** to see how you measure up to others!
- And much, much more!

You can find a link to **SMyL** in the **connectMLS** in the **My MLS** tab within the **Tools** widget or from the tools icon in the systems tray AND by logging into mredllc.com and clicking on the "**My Listings**" link on the left.





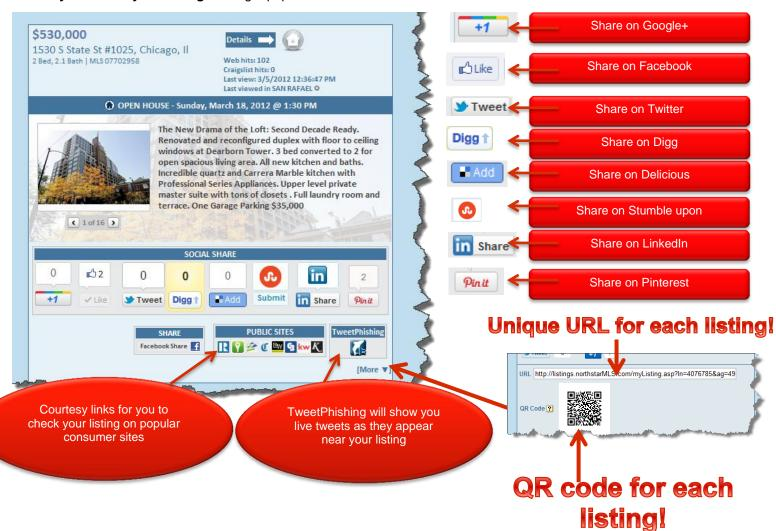




SMyL will display your active MLS inventory in an advanced one-line format. This data is automatically pulled from the MLS system and requires **no maintenance** at all!

SMyL is "**Open House Aware**" and will display a notice on each listing if an Open House is scheduled in the MLS... automatically!

Use SMyL to share your listings on eight popular social media sites!







Prior to marketing your listings on Facebook, Twitter or other sites, there are some options you may want to explore:

- 1. The Craigslist template section is where you can easily prepare your next Craigslist post.
- 2. Facebook if you already have a Facebook business page as opposed to a Facebook Profile, this function will provide you with a link to MRED Facebook apps from which you can display all your listings on. This is a dynamic function and will automatically display your active residential listings, and remove any listings that subsequently go off-market. <u>Click here</u> to go directly to one of the two MRED Facebook apps.
- 3. **iFrame** this function provides an HTML based **iFrame** link for use on your **blog**, **website**, or any webpage you control. There is no **Adobe Flash** used here.
- 4. Flash this function provides a Flash link to your active residential listings that can be posted to your blog, website, or any webpage that allows Adobe Flash embedded links. NOTE: currently the iPad device does not display Adobe Flash.







Use **SMyL Themes** to differentiate yourself from others and brand the look and feel of the **SMyL reports** to your taste and liking!

There are currently 14 different SMyL themes for you to choose from with new ones added all the time!

These themes also display in the SMyL client reports for your listings as well.





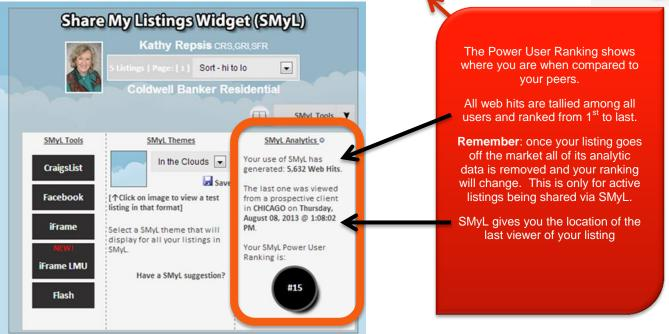




The **SMyL Analytic summary** is where you can easily view how well your SMyL Internet marketing efforts are going.

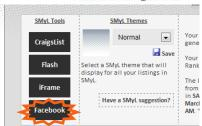
All the web hits from prospective clients are tallied up and your Power User Ranking is shown.











The **Facebook** button - clicking this <u>link</u> gives you access to **MRED Facebook app** (or this <u>link</u> for the **FLASH version**). These apps will display your listings on your Facebook business page. They are dynamically controlled by your active inventory in the MLS.

NOTE: You must have a Facebook business page and Facebook account in order to use this application. To create a Facebook business page, click here.

Installing the MRED MLS Facebook app

1) Click on one of the five links found in the "Facebook" section of the SMyL Widget



2) Select your page from the list and click on the "Add Page Tab" button.



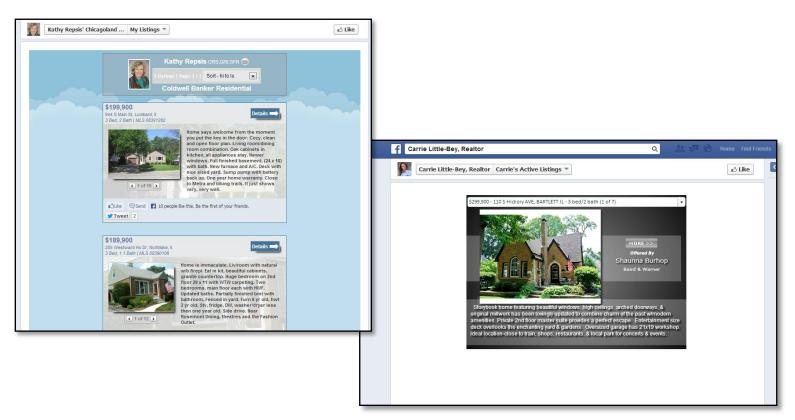




3) On your Facebook page, you will see a new app with a title of "My Listings". Click on it and you will be asked to enter your MRED connectMLS ID & password.



4) That's it. The app is set and will always show your current Active Residential Inventory on your Facebook business page!









The Flash button of the Share My Listings Widget page will present you with your personalized embedded link that will always display your active residential listings or open house events in the formats shown below.

Simply copy the link and place it on any web location that accepts **Adobe Flash** embedded links. Use this link to publish your active residential listings or open house events to your **blog**, **personal web site**, etc.

Please note that the popular mobile device **iPad** and **iPhone** do not display **Adobe Flash** content.













The **Craigslist** button of the **Share My Listings Widget page** will present you with your own HTML flyer template to be used on Craigslist or any other site that allows HTML.

- ✓ Select an active residential listing from your **MLS inventory** and a custom **HTML flyer** is created for you to copy and paste right into craigslist.
- ✓ Choose from different color themes to match your personal or company branding.
- ✓ Preview the flyer with one button click to make sure there are no surprises.
- ✓ Data for the HTML flyer is pulled directly from the MLS ensuring the most current and accurate information.
- ✓ Main photo and all additional photos display in the flyer.
- ✓ Use in craigslist or any other site that allows HTML flyers.

There are a couple of ways to post on craigslist. A user can just go through the steps and post. No login needed. You will have to provide an email address and there will be a confirmation email sent from craigslist where you'll have to click on a link provided to activate the post.

The other way is to post with a craigslist account. This way makes it easier to find your posts in case you need to remove or modify them.

When you post without a craigslist account, the confirmation email is very important. It will contain the link to your post on craigslist and a link to remove it (if you need to). Otherwise the post will expire in 7 days on its own.









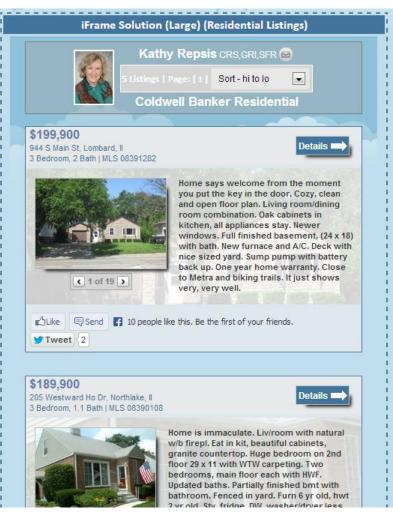
The **iFrame** button of the **Share My Listings Widget** will present you with your **personalized link** that will always display your active residential listings in the SMyL formats shown below. Note: the iFrame solution Large is available cor commercial listings as well.

Simply copy the link and place it on any web location you control that accepts HTML iFrames. Use this link to show your listings on your **blog**, **personal web site**, etc.

This solution is 100% HTML and does not use any Adobe Flash.











Tweet Phishing

Tweet phishing allows you to grab the current pulse of the entire twitter community in regards to your listing. You can search **keywords** from your listing or conduct a **radius search** that grabs actual tweets from around your listing. You can even view on a Google map where each tweet came from. A powerful way to: "**find out what the neighbors are tweeting**".







Facebook, **Twitter**, **LinkedIn**, **Pinterest** and all the other shares will refer back to the **SMyL client report** that includes contact information for you and your company.

Included with the report are **brief property details**, a **map location** of the property (*clicking on the map image opens up a new window with a larger map*), **contact Information** that includes an email section where your **Brokerage Name**, **agent photo** are displayed and where viewers can contact you for further information on the property. NOTE: Emails will be sent to the primary email address found in the MLS system. Also included are links to send property info to a **cell phone via SMS**, **Google Plus** and **Facebook Like** buttons and integration with the popular **WalkScore**TM website.



